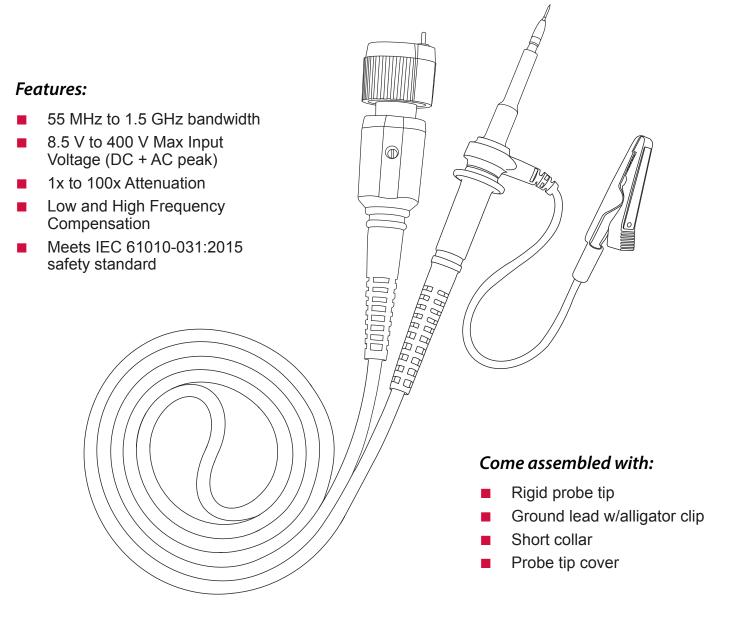
## **CT4200 Series** Passive Voltage Oscilloscope Probes

# Datasheet

#### Overview:

The CT4200 Series of high impedance, passive voltage oscilloscope probes are designed for use with most general-purpose oscilloscopes. Their miniature 2.5 mm size provides easy probing of today's high density circuits. The series includes 1x, 10x, 20x, and 100x attenuation ratio models interfacing with scopes having either 1 M $\Omega$  or 50  $\Omega$  input impedances. Bandwidths range from 55 MHz up to 1.5 GHz. Each probe comes complete with a full range of performance accessories.





Technical data subject to change. © Cal Test Electronics 2018.

caltestelectronics.com

#### **Specifications**

All specifications apply to the unit after a temperature stabilization time of 20 minutes over an ambient temperature range of 25 °C ± 5 °C.

Model	Attn.	Input Impedance		B/W	Rise Time	Max Input Voltage (AC RMS)	Scope	Comp.range
		R	С			(AC RMS)	Input	een pienge
CT4200	1x	1 MΩ	39 pF	55 MHz	6.36 ns	55 V CAT II⁵	1 MΩ	_e
CT4201	10x	10 MΩ	10 pF	200 MHz	1.75 ns	400 V CAT (0)ª 300 V CAT II⁵	1 MΩ	10-25 pF
CT4202	10x	10 MΩ	10 pF	350 MHz	1.0 ns	400 V CAT (0)ª 300 V CAT II⁵	1 MΩ	10-25 pF
CT4203	10x	10 MΩ	10 pF	500 MHz	0.7 ns	400 V CAT (0)ª 300 V CAT II⁵	1 MΩ	10-25 pF
CT4204	10x	500 Ω	1.8 pF	1.5 GHz	0.24 ns	8.5 V CAT (0)°	50 Ω	-
CT4205	20x	20 ΜΩ	7.6 pF	500 MH z	0.7 ns	400 V CAT (0)ª 300 V CAT II <sup>b</sup>	1 MΩ	7-25 pF
CT4206	100x	5 kΩ	2.2 pF	1.5 GHz	0.24 ns	21 V CAT (0)°	50 Ω	-
CT4207₫	10x	10 MΩ	10 pF	700 MHz	0.5 ns	400 V CAT (0)ª 300 V CAT II <sup>b</sup>	1 MΩ	10-25 pF

a: Without a Measurement Category; 1250 V transient overvoltage

a: Without a Measurement Category, 12:50 transient overvoltage b: Measurement Category II c: Without a Measurement Category; 0 V transient overvoltage d: This probe is specifically designed to operate with the Keysight InfiniiVision\* X Series oscilloscopes with 1 MΩ impedance e: This probe is designed to work with oscilloscopes with an input capacitance around 15 pF

\*Keysight and InfiniiVision are trademarks of Keysight Technologies, inc.

Mechanical Characteristics							
Weight	250 g						
Length	100 cm						

### **Safety Specifications**

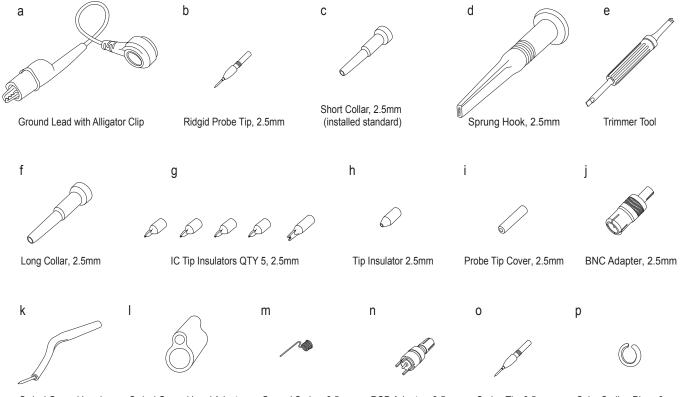
IEC 61010-031:2015

Specifications are subject to change without notice. To ensure the most current version of this manual, please download the current version from our website: caltestelectronics.com

Technical data subject to change. © Cal Test Electronics 2018.



Accessories



Swivel Ground Lead

Swivel Ground Lead Adapter

Ground Spring, 2.5mm

n PCB Adapter, 2.5mm Spring Tip, 2.5mm

p. 2.5mm Color

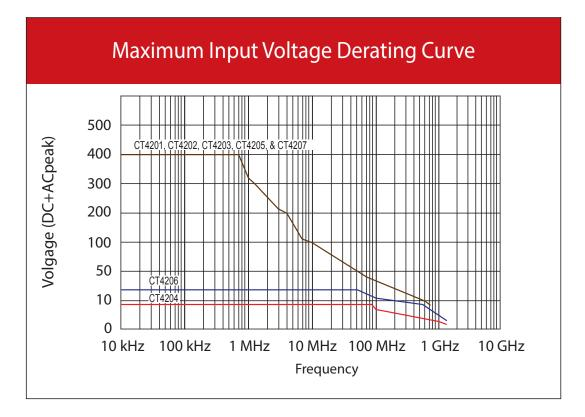
Color Coding Rings 2 each

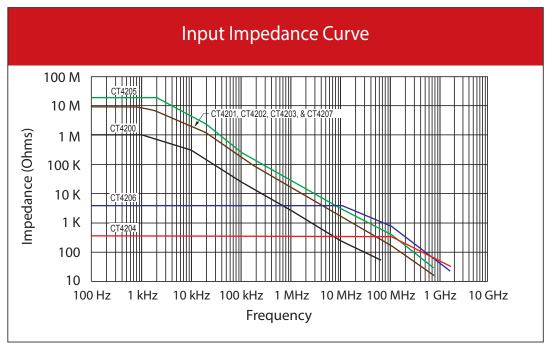
Item	CT Part #	Description	Quantity	CT4200 CT4204 CT4206	CT4201 CT 4202 CT4203 CT4205 CT4207
а	CT4208-10-8	Ground Lead w/ Alligator Clip	1	1	✓
b	CT4209-0	Rigid Probe Tip	2	1	✓
с	CT4208-8	Short Collar, 2.5 mm	1	1	✓
d	CT4211-8	Sprung Hook, 2.5 mm	1	1	1
е	CT4212	Trimmer Tool	1	-	✓
f	CT4213-8	Long Collar, 2.5 mm	1	1	1
g	CT4214	IC Tip Insulators, 2.5 mm	5	1	1
h	CT4215-0	Tip insulator, 2.5 mm	1	1	1
i	CT4216-8	Probe Tip Cover, 2.5 mm	1	1	1
j	CT4217	BNC Adapter, 2.5 mm	1	1	1
k	CT3649	Swivel Ground Lead	1	1	1
I	CT4218-8	Swivel Ground Lead Adapter	1	1	1
m	CT4219	Ground Spring, 2.5 mm	1	1	1
n	CT4220	PCB Adapter, 2.5 mm	1	1	1
0	CT4221-0	Spring Tip, 2.5 mm	1	1	1
р	CT4222	Color Coding Rings (Blue, Green, Red, Yellow)	2 each	1	<i>√</i>



Technical data subject to change. © Cal Test Electronics 2018.

#### Performance Data Plots







Technical data subject to change. © Cal Test Electronics 2018.

caltestelectronics.com